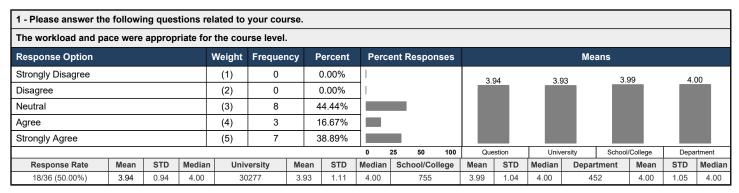
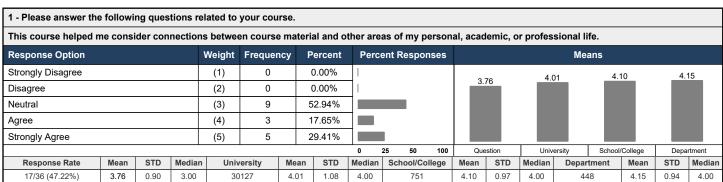
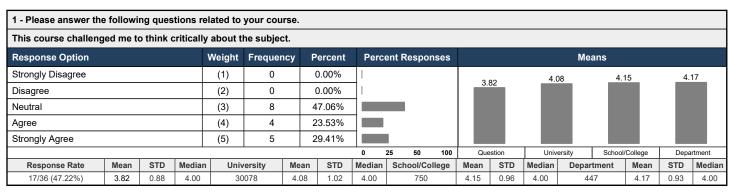
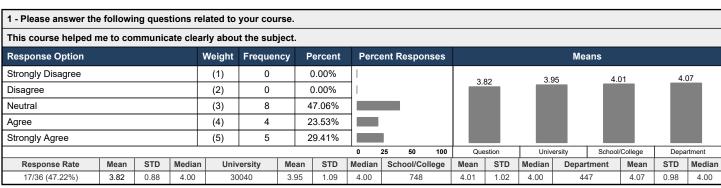
Report: Fall 2020 Introductory Pharmacy Practice Experiences

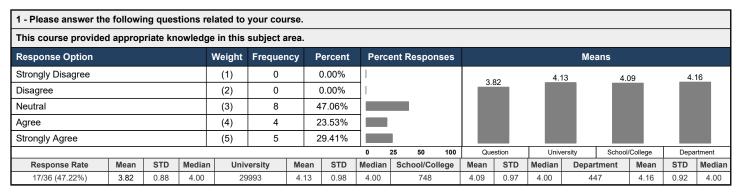


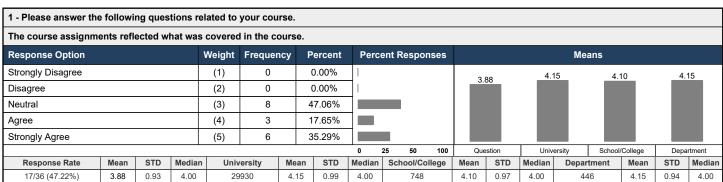


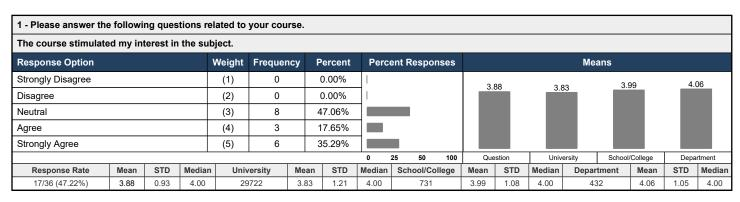


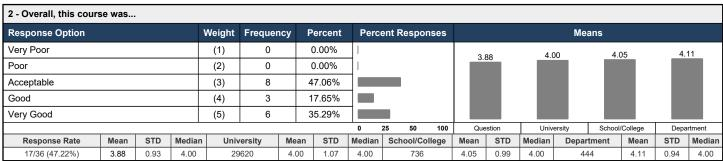


Report: Fall 2020 Introductory Pharmacy Practice Experiences

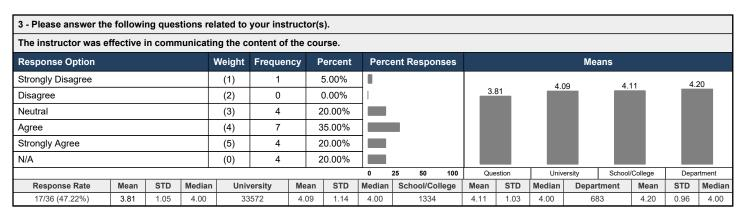








Report: Fall 2020 Introductory Pharmacy Practice Experiences

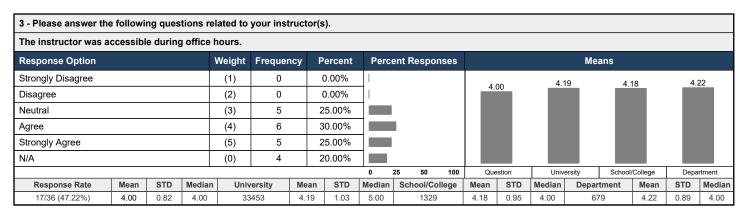


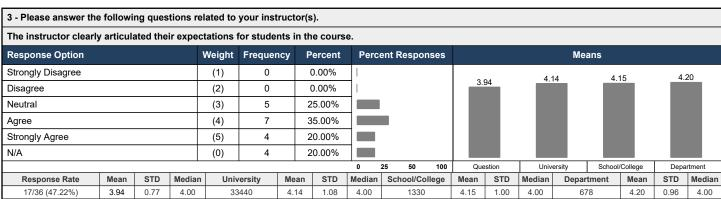
The instructor was f	air in eva	luating	student	perform	nance.													
Response Option	,	Weight	Frequen	су	Percent	Perc	ercent Responses Means											
Strongly Disagree				(1)	1		5.00%						4.1	5	4.1	11	1	13
Disagree				(2)	0		0.00%	1			3.9	94	7.		4.			
Neutral				(3)	4		20.00%											
Agree				(4)	7		35.00%											
Strongly Agree				(5)	6		30.00%											
N/A				(0)	2		10.00%											
			•		•			0	25 50	100	Que	stion	Univ	ersity	School	/College	Depa	artment
Response Rate	Mean	STD	Median	Univ	ersity	Mean	STD	Median	School/	College	Mean	STD	Median	Depar	tment	Mean	STD	Med
17/36 (47.22%)	3.94	1.06	4.00	33	549	4.15	1.08	4.00	133	37	4.11	1.02	4.00	68	35	4.13	1.00	4.00

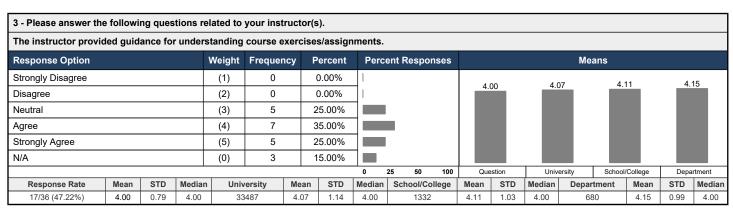
3 - Please answer the	- Please answer the following questions related to your instructor(s).																	
The instructor was w	ell prepa	ared for	class m	eetings														
Response Option					Frequer	ncy I	Percent	Perc	Percent Responses Means									
Strongly Disagree				(1)	0		0.00%	1			4.0	ne	4.2	24	4.	15	4.:	22
Disagree				(2)	0		0.00%				4.0	0						
Neutral				(3)	5		25.00%											
Agree				(4)	6		30.00%											
Strongly Agree				(5)	6		30.00%											
N/A				(0)	3		15.00%											
								0	25 50	100	Que	stion	Univ	ersity	School	/College	Depa	ırtment
Response Rate	Mean	STD	Median	Univ	ersity	Mean	STD	Median	School/Co	llege	Mean	STD	Median	Depar	tment	Mean	STD	Median
17/36 (47.22%)	4.06	0.83	4.00	33	540	4.24	1.02	5.00	1331		4.15	1.02	4.00	68	32	4.22	0.93	4.00

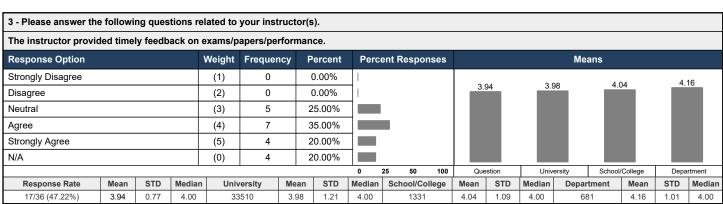
3 - Please answer th	- Please answer the following questions related to your instructor(s).																
The instructor made	e effective	e use of	class ti	me.													
Response Option	Weight	Frequer	icy	Percent	Perc	ent Responses	Means										
Strongly Disagree				(1)	0		0.00%	1			20	4.17		4.13		4.19	
Disagree			(2)	0		0.00%	1		4.0	J0			7.				
Neutral				(3)	5		25.00%										
Agree				(4)	6		30.00%										
Strongly Agree				(5)	5		25.00%										
N/A				(0)	4		20.00%										
						·		0	25 50 100	Que	stion	Univ	ersity	School	/College	Depa	artment
Response Rate	Mean	STD	Median	Univ	ersity	Mean	STD	Median	School/College	Mean	STD	Median	Depar	tment	Mean	STD	Media
17/36 (47.22%)	4.00	0.82	4.00	33	520	4.17	1.08	5.00	1331	4.13	1.02	4.00	68	32	4.19	0.94	4.00

Report: Fall 2020 Introductory Pharmacy Practice Experiences

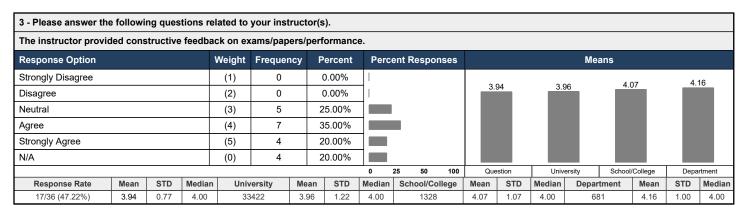


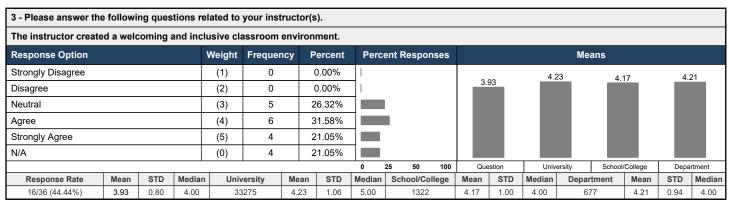


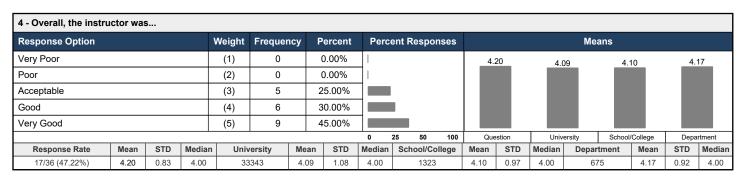


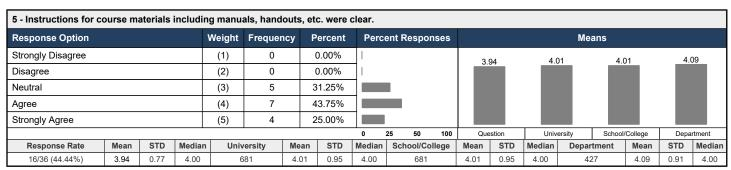


Report: Fall 2020 Introductory Pharmacy Practice Experiences

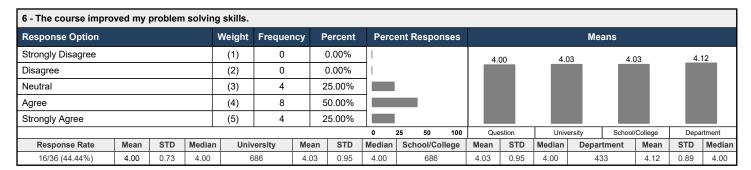


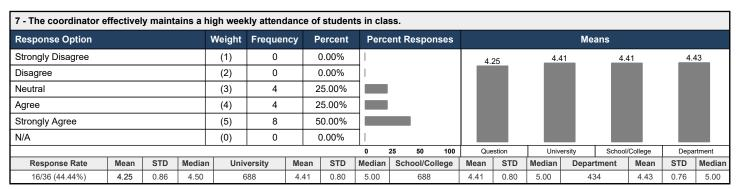


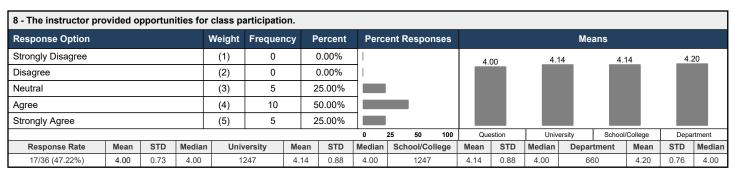




Report: Fall 2020 Introductory Pharmacy Practice Experiences







Mean of Means Calculations	Mean	University	School/College	Department
Course Questions (Aggregate)	3.85	4.01	4.06	4.11
Instructor Questions (Aggregate)	3.98	4.12	4.12	4.18